

Catalog #:

Project:

Type: Date:

Notes:

2" acrobat LED Adjustable Accent - Warm Dimming

Remodel Housing

Round or Square / Trimmed or Trimless



Wattage	ССТ	Delivered Lumens	Efficacy	
10W	1850 - 3000K	608lm	61lpw	

Lumens will vary depending on CCT, optic & lens option

Description

- Acrobat adjustable accent delivers delivers over 600lm through a 2" aperture with four optical distributions. Adjustable mechanism allows for precise aiming up to 35° tilt and 360° rotation. Delivered lumens are maintained in different ceiling thicknesses.
- · No ceiling access required.

LED Light Engine

Warm dimming LED technology provides the natural sensation of circadian rhythm.

Field Replaceable Dimming Driver

- Power factor > 0.9, 50/60Hz
- Multiple dimming drivers available
- Complies with IEEEC62.41 surge protection

Adjustability

Locking 360° horizontal rotation and 35° tilt (Note: 2" ceiling thickness limits mechanism to 25° tilt)

Housing

Non-IC rated housing must be kept a minimum of 3" from insulation. 18 gauge galvanized steel housing and junction box with (3) 1/2" trade size knockouts. Includes (2) steel compression clips for installation below the ceiling. Max. ambient temperature: 104°F (40°C)

Ceiling Thickness

- Accommodates ceiling thickness from 1/2" to 2"
- · Delivered lumens are maintained through entire range

- · Round spun aluminum cut angle trim with frosted lens in anodized finishes available, consult factory for custom finishes
- Square die-cast aluminum cut angle trim with frosted lens in powder coat finishes available, consult factory for custom finishes
- · Trimless mud plate option available

Emergency

Remote inverter operates for 90 minutes with remote test switch available, requires above ceiling access.

Listing/Warranty

- Patent pending
- Five (5) year limited warranty
- UL listed to US and Canadian standards for wet



Housing Order Matrix (Example: A2-RM10S-RWH00)

Installation Type	Wattage	Driver		Apertu	ıre	Flange	Finish	Rev
A2-RM (Non-IC)	10 (10W)	S ^{1,2} LR1 SR1 ¹	(ERP, Universal Dim, Triac/ELV/0-10V 10% 120-277V) (Remote Lutron Hi-lume® 2-Wire 1% 120V) (Remote ERP, Universal Dim, Triac/ELV/0-10V 10% 120-277V)	-S	(Round) (Square)	BL SA	(White) (Black) (Satin Aluminum) (Bronze) (Trimless)	00

- Forward and reverse phase dimming at 120V only Driver is accessible from below ceiling

Trim Order Matrix (Example: A2-4RWHWD30-00)

Trim	Aperture	Reflector Finish	LED Light Engine	Optic	Rev
A2-4	R (Round) S (Square)	WH (White) CA² (Clear Alzak) BL (Black) SA (Satin Aluminum) BZ (Bronze)	WD (Warm Dim)	10 (Spot) 30 (Narrow Flood) 50 (Flood) 80 (Wide Flood)	-00

2. Available in round aperture only

Accessories

ABAT-RGNPLT-RND (Round Rough-in Plate) ABAT-RGNPLT-RND10 (Round Rough-in Plate, 10pcs) ABAT-RGNPLT-RND5 (Round Rough-in Plate, 5pcs) ABAT-RGNPLT-SQ (Square Rough-in Plate) ABAT-RGNPLT-SQ10 (Square Rough-in Plate, 10pcs) ABAT-RGNPLT-SQ5 (Square Rough-in Plate, 5pcs)

Optics

A2-10-OPTIC (10° Spot) A2-30-OPTIC (30° Narrow Flood) A2-50-OPTIC (50° Flood) A2-80-OPTIC (80° Wide Flood)

Emergency

EM-1000 (25W LED Remote Inverter) EM-1002 (10W LED Remote Emergency Driver) EM-1003 (35W LED Remote Inverter) EM-1004 (50W LED Remote Inverter)

Spec-00103 Revised 06/04/2020



2" acrobat LED Adjustable Accent - Warm Dimming

Remodel Housing

Round or Square / Trimmed or Trimless

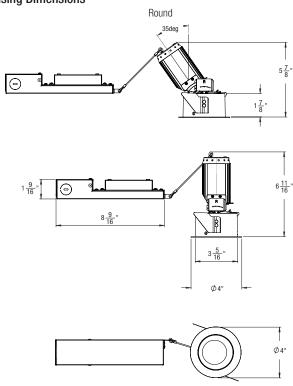
Catalog #:

Project: Date:

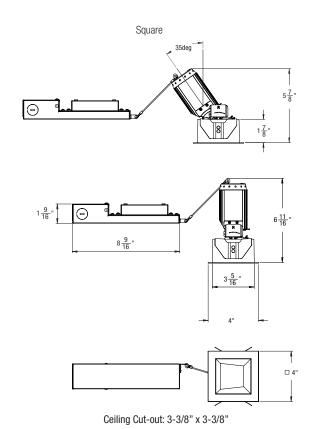
Type:

Notes:

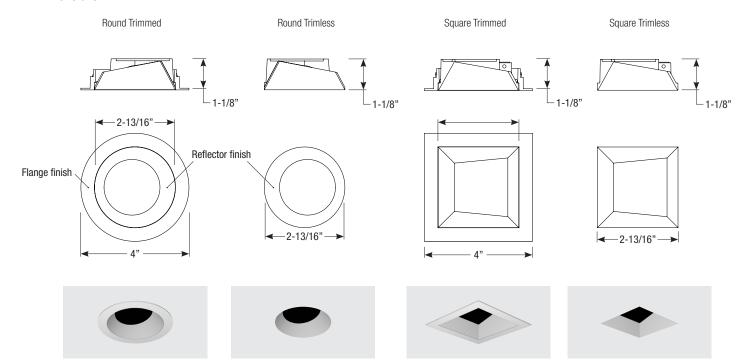
Housing Dimensions



Ceiling Cut-out: 3-3/8" Ø



Trim Dimensions



Spec-00103 Revised 06/04/2020

